


South West London Breast Screening Service



1 in 7 women will develop breast cancer in their lifetime



Why do we screen?

Mammograms can see tiny changes in the breast before they can be felt.

This means treatment is often simpler and more successful

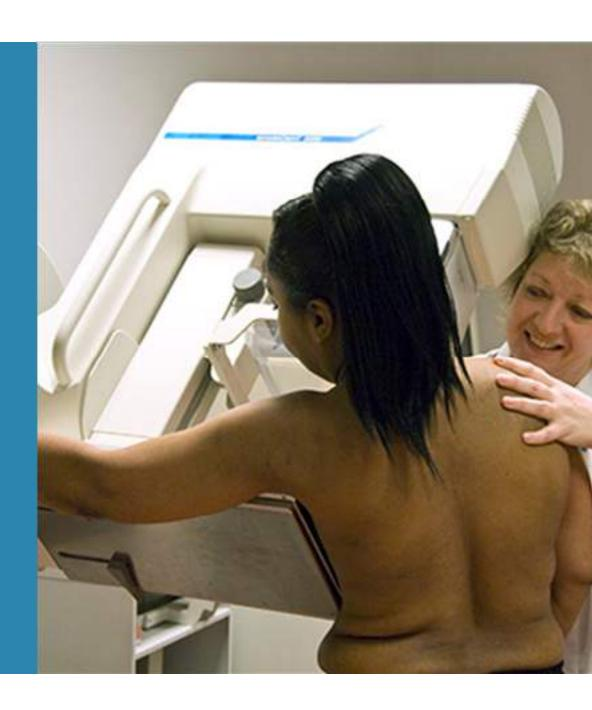
Its quick – about 10 minutes

Mammograms are the best available test for breast cancer.

NHS Breast Screening is always free

Breast Screening
Mammograms are always
taken by a woman

Breast screening mammograms are offered to all women aged 50-71 every 3 years. 80% of breast cancers are found in women over 50.

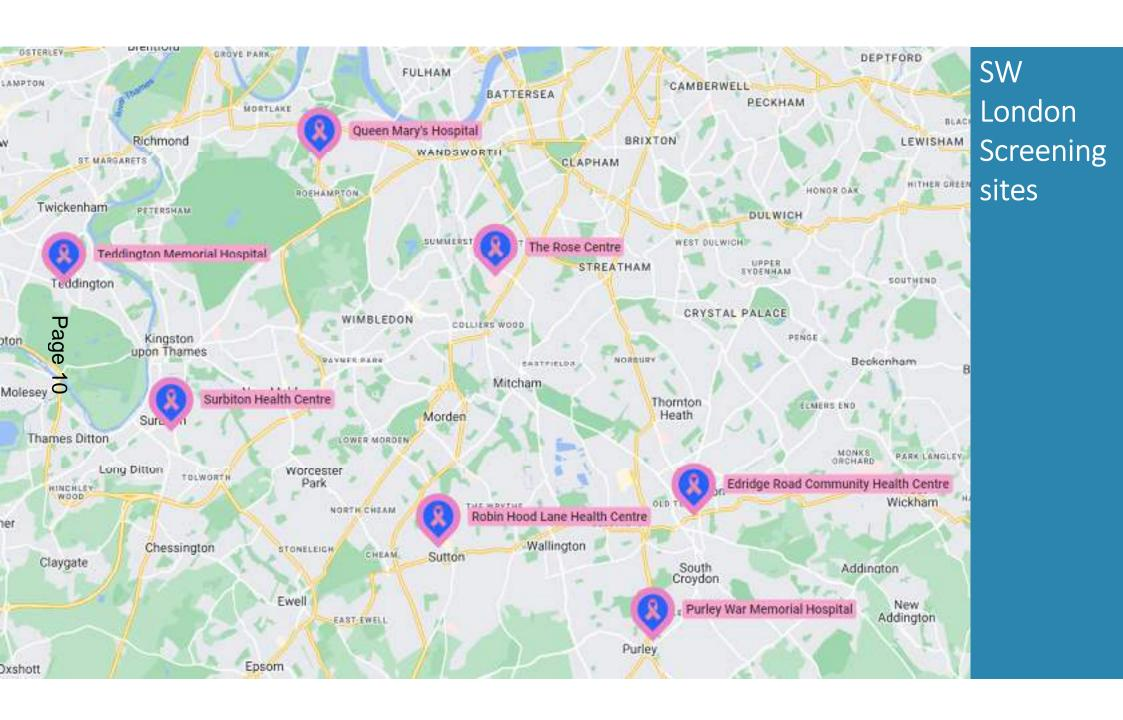


Women over 71 can request a mammogram every 3 years by ringing the HUB **020 3758 2024.**

If you have a health condition, a disability, or a physical issue which you think may make having a management and a management of the breast screening hub.

The breast screening service is always happy to discuss this with you and make reasonable adjustments on your behalf to facilitate your mammogram.







You will find an insert in the invitation letter with a QR Code which will take you to a page of the London Breast screening Website – where we have translations of the invitation letter in the 20 most commonly spoken languages in Southwest London



If you are invited for breast screening you can change the time date and place that screening takes place to suit you

What happens to 100 women each time they have breast screening 100 women have breast screening Page 13 96 women women have a normal need more tests These 3 women will receive further women woman invitations for have no cancer is diagnosed breast screening found with cancer every 3 years

The Breast Screening Pathway

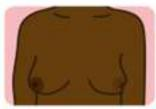




A lump or swelling in the breast, upper chest or armpit



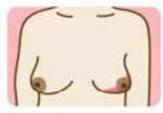
A change to the skin, such as puckering or dimpting



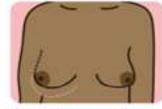
A nipple change, for example it has become pulled in (inverted)



A rash or crusting around the nipple



A change in the colour of the breast - the breast may look red or inflamed



Changes in the size or shape of the breast



Unusual liquid (discharge) from either nipple

Breast pain

On its own, pain in your breasts is not usually a sign of breast cancer. But look out for pain in your breast or armpit that's there all or almost all of the time

Be BREAST AWARE

Be aware of your breasts.

Know what is normal for you.

Be aware of changes.

Look and feel your breasts.

If you have a change in your breast which is not normal for you, do not wait for your breast screening mammogram. Make an appointment with your GP who can refer you to a breast clinic.


See links for more information

https://breastcancernow.org

https://coppafeel.org



To check when your mammogram is due or to make a breast screening appointment, or if you think you have missed an appointment call 020 3758 2024



Health Promotion Team in South West London Breast Screening

Claire Bailey

Sarah Lea Charmaine Case Sue Harley Lead Clinical Nurse Specialist (CNS) Breast Screening CNS Breast Screening

CNS Breast Screening

Health Promotion Administrator

Telephone

Website

Email

0208 725 2726

www.london-breastscreening.org.uk

claire.bailey@stgeorges.nhs.uk sarah.lea@stgeorges.nhs.uk

charmaine.case@stgeorges.nhs.uk susan.harley@stgeorges.nhs.uk